

COUPLES RANGE

TIG welded alloy frame strength with 10 year structural warranty



advanced "on-trailer" safety product as standard. ABS & Sway mitigation

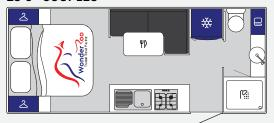
POPULAR LAYOUTS

Get in touch to find out about our full range of layouts

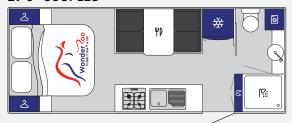
16'6"/17'6" COUPLES



18'6" COUPLES



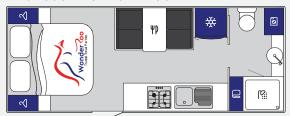
19'6" COUPLES



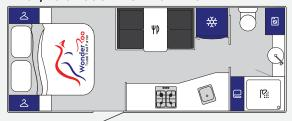
19'6" COUPLES



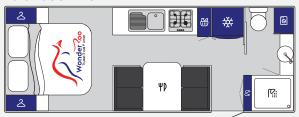
19'6" COUPLES FRONT DOOR



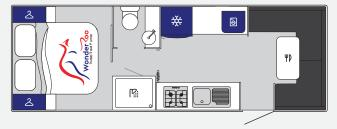
19'6"/20'6" COUPLES ANG-KITCHEN



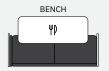
20'6" COUPLES

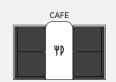


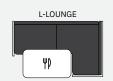
22'6" COUPLES REAR CLUB

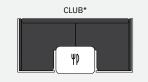


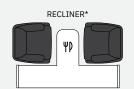
YOUR CHOICE OF LOUNGE











*Subject to van length

WHY CHOOSE US?

UNBEATABLE CONSTRUCTION

- Our unique 25mm TIG welded Alloy frame and XPS insulation provide exceptional strength and superior thermal properties
- Proven design, proudly Australian-made, crafted for tough Australian conditions

FACTORY DIRECT ADVANTAGE

- From chassis to finished caravan, all manufactured under one roof. Deal directly with the manufacturer
- We welcome factory visits to showcase our superior construction methods

PEACE OF MIND

Industry-leading after care with Australia wide warranty coverage

SPECIFICATIONS





The Wonder Roo Full Electric Off-road/Off-grid caravan range is available in two different specifications

ΕV

BUILD

- 25mm TIG welded aluminium box section frame
- XPS high-performance waterresistant insulation on walls and roof
- Curved roof profile for better drainage
- Celuka composite internal wall lining (rot free)
- One-piece honeycomb composite floor

CHASSIS

- Single axle 3000 kg ATM, Tandem axle 3500 kg ATM^
- Hot dip galvanised with engineered cross members
- 150mm (6") chassis rail & drawbar
- DO35 off-road articulating coupling^
- AL-KO Enduro X coil suspension
- Bosch Trailer Safety Control (TSC) - Anti-lock braking (ABS) & Sway mitigation system
- Trail Safe break-away safety system
- Drum brakes
- 16" Alloy wheels
- · COOPER tires

PLUMBING

- 2 x 110L Freshwater tanks
- 110L Grey water tank
- 1 x 9kg gas bottles
- External BBQ gas bayonet
- Fast fillers to fill water tanks separately
- 3-way filtered water tap
- · Individual tank isolation
- Diesel combo hot water and air heater

LIGHTING & ELECTRICAL

- Downlights throughout
- 3 x anti insect amber and white LED awning lights
- Wired reversing camera (full kit supplied)
- 24" LCD smart TV with arm
- · Omni directional antenna

POWER

- Redarc Manager Alpha 100A system with integrated solar regulator and water gauge^
- 3000W RedARC pure sinewave inverter
- 120A Anderson plug
- 2x 300Ahr Lithium power^
- 1200W Solar^
- Portable solar plug in point

INTERNAL FEATURES

- 3D designed, CNC cut interlocking, glued and screwed lightweight plywood furniture
- · Soft close drawers
- Adjustable Mapa table leg*
- Sterio with bluetooth connectivity
- Pillowtop innerspring mattress
- 3.5 kW rooftop air conditioner
- Portable induction cooktop
- Thetford 175L Compressor fridge^
- 4 in 1 convection oven
- · OGO Composting toilet
- Door hir
- · Fans in bed area
- Front/Top loader Washing machine*

EXTERNAL FEATURES

- Black checker-plate body armor (high on front, sides, and rear)
- Aluminium composite panels
- · Stone guard on A-frame
- 4 arm bumper bar
- LED grab handle next to door
- Large toolbox with slide-out trays & lift up middle lid
- Spring loaded pull-out aluminium step
- Heavy duty awning frameset
- Double glazed windows with integrated fly screens and blockout blinds
- Aussie Traveler triple compression lock entry door with blind
- · Picnic table
 - Power hatches in ensuite

*Layout specific

EV MULTI+

The EV Multi+ includes all features of EV with some upgrades and additions



UPGRADES (^)

- Tandem axle 4000 kg ATM
- DO45 Articulated coupling
- Victron Off-grid Multi 5000 48V system with water gauge
- 40A 48V Victron Smart Solar Charger (Equivalent to 160A in 12V)
- Victron Multiplus-II 48V 5000 Inverter/Charger
- 3 x 30A Victron Orion DC-DC
- 2 x 4.8kWh 48V Lithium power
- Extra 400W (1600W total) 48V Solar
- Thetford 224L Compressor fridge

ADDITIONS

- Jerry can holders
- Magazine pouch
- Additional 240V power points



OPTIONAL EXTRAS

BUILD/CHASSIS

- · White fiberglass internal lining
- Disc brakes
- Airbag suspension
- Black jack
- · Electric step

TOOLBOXES

- Large toolbox with slide out trays & reinforcement for aluminium bike carrier
- Two large drawers under toolbox
- Rear pole carrier toolbox with jerry can holders, wood box and spare wheel
- Monster toolbox

EXTERNAL FEATURES

- · A range of bike rack options
- Second picnic table
- Picnic table pantry
- TV hatch
- · Caravan park TV antenna input on roadside
- 1 x LED light above tunnel boot door
- Electric awning
- · Optivan ceramic coating

INTERNAL FEATURES

- Tic cushion on L-lounge
- Footrests
- Premium innerspring pillow-top mattress
- Black pack

APPLIANCES

- A range of radio options
- 32" or 28" LCD smart TV with arm
- Slide out kitchen
- Dust reduction system

PLUMBING

- Extra 110L freshwater tanks
- 110L Drinking water system (includes tank, separate pump, filler, & filter)
- Gray water bypass
- · Water fillers
- · External shower

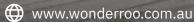
ELECTRICAL

- Wifi
- Starlink ready
- Tunnel boot internal & external lights
- Roadside light









9 113 Metrolink Crt, Campbellfield VIC 3061 0466 935 487