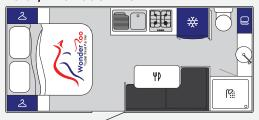


POPULAR LAYOUTS

Get in touch to find out about our full range of layouts

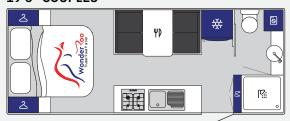
16'6"/17'6" COUPLES



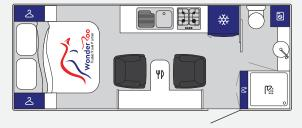
18'6" COUPLES



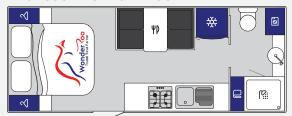
19'6" COUPLES



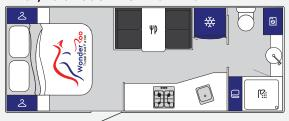
19'6" COUPLES



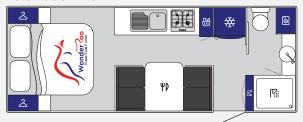
19'6" COUPLES FRONT DOOR



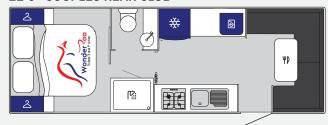
19'6"/20'6" COUPLES ANG-KITCHEN



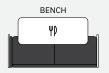
20'6" COUPLES

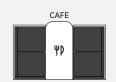


22'6" COUPLES REAR CLUB

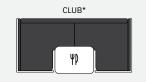


YOUR CHOICE OF LOUNGE











*Subject to van length

WHY CHOOSE US?

UNBEATABLE CONSTRUCTION

- Our unique 25mm TIG welded Alloy frame and XPS insulation provide exceptional strength and superior thermal properties
- Proven design, proudly Australian-made, crafted for tough Australian conditions

FACTORY DIRECT ADVANTAGE

- From chassis to finished caravan, all manufactured under one roof. Deal directly with the manufacturer
- We welcome factory visits to showcase our superior construction methods

PEACE OF MIND

• Industry-leading after care with Australia wide warranty coverage

SPECIFICATIONS

The Wonder Roo Touring caravan range is available in two different specifications





WANDERER

BUILD

- 25mm TIG welded aluminium box section frame
- XPS high-performance waterresistant insulation on walls and roof
- Curved roof profile for better drainage
- Celuka composite internal wall lining (rot free)
- One-piece honeycomb composite floor

CHASSIS

- Hot dip galvanised with engineered cross members
- 150mm (6") chassis rail & drawbar
- Extended drawbar
- 50mm ball coupling
- AL-KO Roller rocker suspension
- Drum brakes
- 15" Alloy wheels
- All terrain tires
- Proactive electronic sway control

PLUMBING

- 2 x 110L Freshwater tanks
- 2 x 9kg gas bottles
- Fast fillers to fill water tanks separately
- Individual tank isolation
- Gas and electric hot water service

LIGHTING & ELECTRICAL

- Ceiling downlights throughout
- 2 x small LED awning lights^
- Wired reversing camera (full kit supplied)
- 2 x External marine speakers
- 2 x Internal speakers
- · Omni directional antenna

POWER

- Redarc Manager Alpha 50A system with integrated solar regulator and water gauge
- 2x 100Ahr AGM batteries^
- 200W Solar^

INTERNAL FEATURES

- 3D designed, CNC cut interlocking, glued and screwed lightweight plywood furniture
- Soft close drawers
- Stereo with bluetooth connectivity
- Standard innerspring mattress^
- 3.5 kW rooftop air conditioner
- Dual fuel cooker with grill
- NCE 23L flatbed microwave
- Thetford 175L Compressor fridge^
- Thetford Electric toilet^

EXTERNAL FEATURES

- Black checker-plate body armor (high on front, low on sides and rear)
- Aluminium composite panels
- Trail Safe break-away safety system
- 2 arm bumper bar^
- LED grab handle next to door
- Standard black checker-plate toolbox^
- Steel pull-out step^
- Heavy duty awning frameset
- Standard sized double glazed windows with integrated fly screens and blockout blinds^
- Aussie Traveler triple compression lock entry door with blind
- Picnic table
- 2 x standard roof hatches with lights^
- · Power hatches in ensuite

WANDERER PRO

The WANDERER PRO includes all features of WANDERER with some upgrades and additions

UPGRADES (^)

- 200Ahr Lithium power
- 400W Solar with portable solar plug in point
- 4 Arm bumper bar
- Large toolbox with slide-out trays & lift up middle lid
- Spring loaded pull-out aluminium step
- Large windows with flat outer profile, radius corners, and darker tint
- 1 x Large, 1 x standard roof hatches with lights
- Adjustable Mapa table leg*
- Pillowtop innerspring mattress
- Thetford 224L Compressor fridge
- Thetford swivel ceramic bowl toilet
- 3 x anti insect amber and white LED awning lights

ADDITIONS

- Door bin
- · Internal grab handle next to door
- Magazine pouch
- LCD Smart TV with arm
- 110L Grey water tank
- External BBQ gas bayonet
- 3-way filtered water tap
- · A-frame tap protection guard
- Bed area fans
- Additional 240V power points
- · Wheel options
- Front loader Washing machine*

*Layout specific

OPTIONAL EXTRAS

SEMI OFF-ROAD UPGRADE

- · AL-KO Enduro cross country suspension
- · Chassis reinforcement
- DO35 off road articulating coupling

CHASSIS

- Jerry can holders
- AL-KO Electronic Stability Control (ESC)
- Bosch Trailer Safety Control (TSC) Anti-lock braking (ABS) & Sway mitigation system
- 16" or 17" Alloy wheels

TOOLBOXES

- · Large toolbox with slide out trays & reinforcement for aluminium bike carrier
- Two large drawers under toolbox

EXTERNAL FEATURES

- Stone guard on A-frame
- A range of bike rack options
- Second picnic table
- Picnic table pantry
- TV hatch
- · Fusion RV-FS402B Sound bar
- · Caravan park TV antenna input on roadside
- 1 x small LED light above tunnel boot door
- · Electric awning
- Antiflap kit and curved rafters

INTERNAL FEATURES

- Tic cushion on L-lounge
- Footrests
- Premium innerspring pillow-top mattress
- Mirrored shower door
- SOG ventilating system
- Tunnel boot light
- Black pack

APPLIANCES

- · A range of radio options
- 32" or 28" LCD smart TV with arm
- Thetford K1520 Combination cooker Dual fuel with oven (fan forced also optional)
- **OGO** Composting toilet
- Natures Head composting toilet

PLUMBING

- Extra 110L freshwater tanks
- 110L Drinking water system (includes tank, separate pump, filler, & filter)
- Gray water bypass
- Water fillers
- 28mm sullage hose
- External shower
- Slide out kitchen in tunnel boot
- Instant hot water system



sales@wonderroo.com.au

113 Metrolink Crt, Campbellfield VIC 3061 0466 935 487

www.wonderroo.com.au